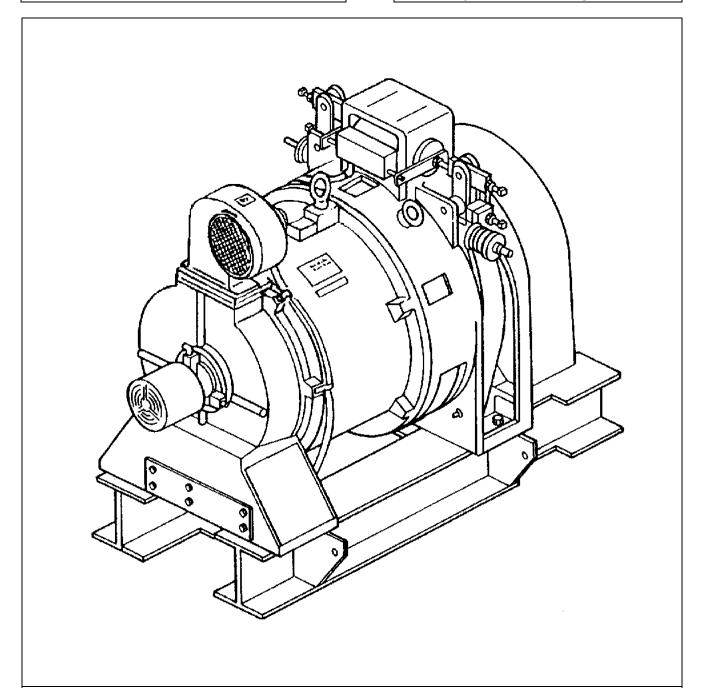
# 156MST Machine (OVF416, CSA & NAA)

# Spare Parts Leaflet 06-JAA20220AAN

February 19, 2014 / Page 1 of 7



**OTIS** 

SERVICE ENGINEERING Otis Elevator Company Shibayama Factory, Japan

Unpublished Work—© Otis Elevator Co.; 2014

## **History**

#### **Leaflet Description**

This leaflet provides spare parts information for 156MST machine. Used for OVF416 drive and CSA (NAA) code.

#### **Leaflet Revisions**

Date Revised	Subject Matter Expert	Reason for Revision
August 20, 2009	Yamaoka Takayuki	New SPL
February 19, 2014	Val Sheynkman	Updated p. 7

#### **Related Drawings**

Drawing No.	Title	Drawing No.	Title

#### **Related Documents**

Document ID	Title

#### **Subject Matter Expert**

Name	Department	
Val Sheynkman	OSC Service Engineering	

#### **About Spare Parts Leaflets...**

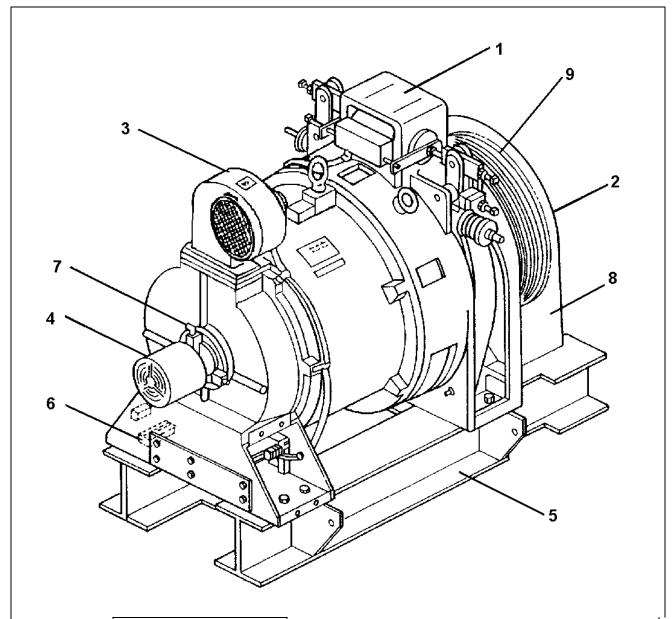
This document lists the lowest replaceable units (LRUs) for the standard version of the product. The LRUs are chosen by a team of Otis associates representing engineering and manufacturing.

While goal of this document is to make parts identification as easy as possible, the document cannot be all-inclusive. Elevator and escalator contracts classified as "special" or "custom" are not addressed here. For such contracts, please refer to specified information, the contract folder, TIPs, Field Education Articles, Construction Letters, etc. for further information.

If you have any suggestions about this document, please contact the subject matter expert listed on this page.

# **Machine Assembly**

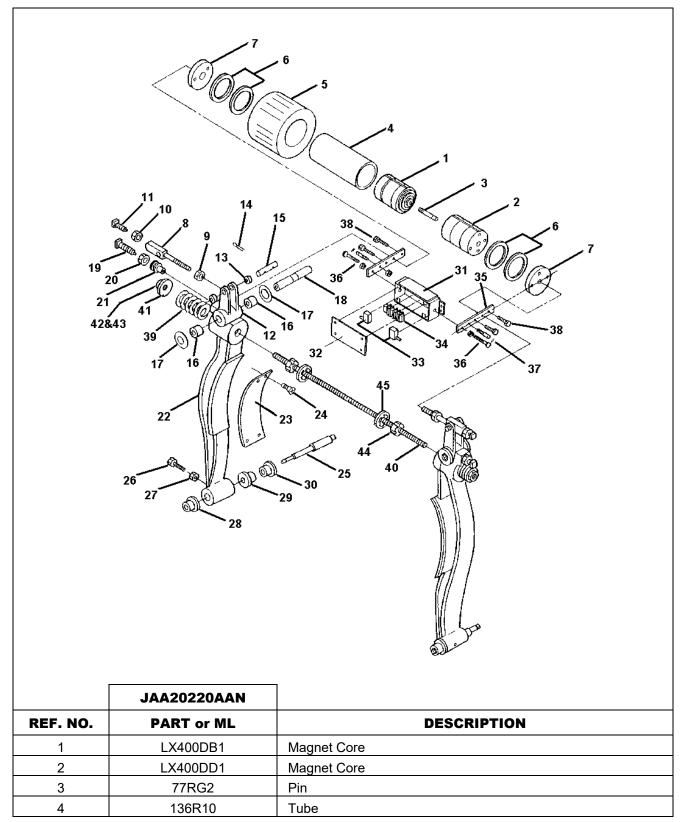
## 06-JAA20220AAN



	JAA20220AAN	
REF. NO.	PART or ML	DESCRIPTION
1	Page 4	Brake Assembly
2	Page 6	Rotor Assembly & Parts
3	JAA00301AAG003	Blower
4	JAA21410AAJ004	PVT Assembly
5	JAA00293AAA001	Bed Plate
6	JBA00303ABZ001	Terminal Assembly
7	AGN	Nipple Grease JIS B1575 C Type
8	ABA384YJ2	Rope Guard

## 06-JAA20220AAN

## **Brake Assembly**



(Continued on Next Page)

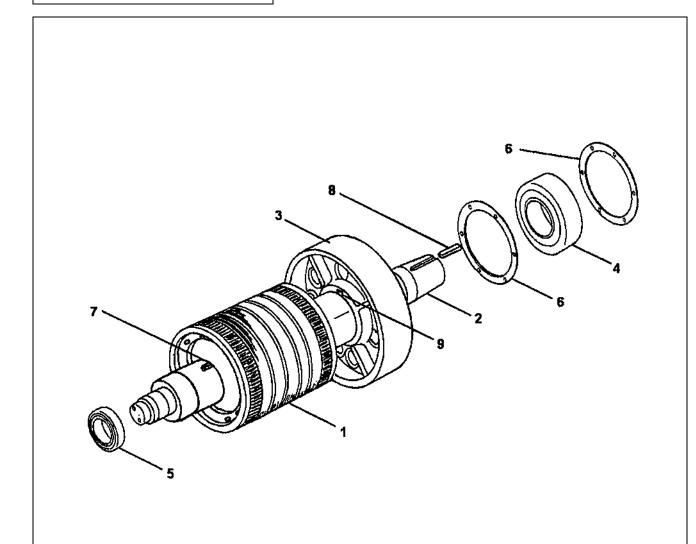
# **Brake Assembly**

## 06-JAA20220AAN

5	JAA00234AAS001	Magnet Coil	
6	128AG53	Washer	
7	346AMA1	Cover	
8	GX65GA501	Bolt	
9	NSM20-H	Hex. Full Nut	
10	JSM20-H	Hex. Jam Nut	
11	BFM20X050-H	Hex. HD. Fin Bolt	
12	JXB288HX2	Lever	
13	209A6	Needle Bearing	
14	PC3.2X35	Cotter Pin	
15	JO82AA3	Pin	
16	209A7	Needle Bearing	
17	128AL2	Washer	
18	LX77LG3	Pin	
19	BFM20X065-H	Hex. HD. Fin Bolt	
20	NSM20-H	Hex. Full Nut	
21	81BN2	Pin	
22	ACA286AAA2	Lever	
23	B416Y1	Lining, Brake	
24	145C3	Special Flat Head Copper Rivet	
25	JAA00081AFN001	Pin	
26	BFM16X050-FULL	Hex. HD. Fin. Full Bolt	
27	JSM16	Hex. Jam Nut	
28	JAA335AAJ1	Pole Piece (bushing)	
29	335H14	Bushing	
30	335H14	Bushing	
31	JX308HS1	Box	
32	346XC15	Cover	
33	177Y1	Micro Switch	
34	303G2	Board	
35	288NH5	Lever	
36	JAA00124AAA001, JSM12	Screw & Hex. Jam Nut	
37	JAA98AKA1, NSM10, LWS10, PC2.5X32	Rod, Hex. Full Nut, Hex. Jam Nut & Spring Lock Washer	
38	BFM08X045, LWS08	Hex. HD. Fin. Bolt & Spring Lock Washer	
39	90JD4	Spring	
40	LXMCO96A505	Rod	
41	ABA133AAB1 Washer		
42	NSM24	Hex. Full Nut	
43	JSM24	Hex. Jam Nut	
44	NSM24	Hex. Full Nut	
45	LWS24	Spring Lock Washer	

## 06-JAA20220AAN

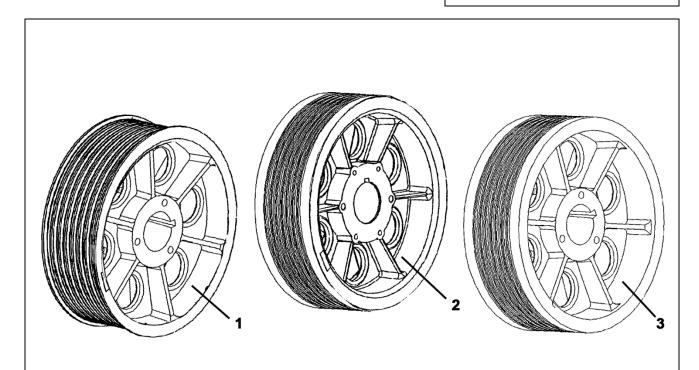
# **Rotor Assembly & Parts**



	JAA20220AAN			
REF. NO.	PART or ML		DESCRIPTION	
1	JAA20220AAM001	Motor Assembly	35kW	
2	JAA00461AAB002	Shaft		
3	LX198Y2	Brake Pulley		
4	209G14	Roller Bearing		
5	JAA00207AAA001	Ball Bearing		
6	376T16	Gasket		
7	JAA00192AAB002	Key		
8	192D37	Key		
9	192G107	Key		

## **Sheave**

## 06-JAA20220AAN



	JAA20220AAN			
REF. No.	PART No.	DESCRIPTION	NO. & SIZE	UNDERCUT
	JAA00261AAB001	Sheave	(6) Ø 12.7	90°
	JAA00261AAB002	Sheave	(7) Ø 12.7	90
1	JAA00261AAB003	Sheave	(6) Ø 12.7	105°
1	JAA00261AAB004	Sheave	(7) Ø 12.7	105
	JAA00261AAB005	Sheave	(5) Ø 12.7	90°
	JAA00261AAB006	Sheave	(5) Ø 12.7	105°
	JAA00261AAB101	Sheave	(6) Ø 12.7	90°
	JAA00261AAB102	Sheave	(7) Ø 12.7	
2	JAA00261AAB103	Sheave	(6) Ø 12.7	105°
2	JAA00261AAB104	Sheave	(7) Ø 12.7	
	JAA00261AAB105	Sheave	(5) Ø 12.7	90°
	JAA00261AAB106	Sheave	(8) Ø 12.7	
3	JAA00261AAB201	Sheave	(7) Ø 13	90°
	JAA00261AAB202	Sheave	(8) Ø 13	