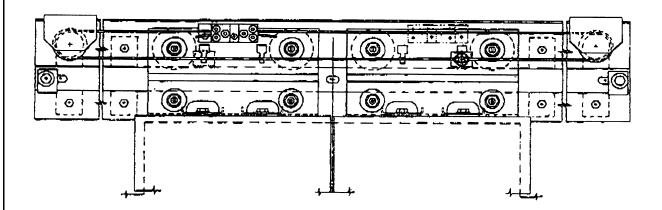
Applied Hanger Car Door Systems: Single-Slide, Center-Opening, Two-Speed

Spare Parts Leaflet 19-6178CH

February 10, 2021 / Page 1 of 11

Center-Opening System Shown

W/O Vintage



Post-1977 Production



This document does not contain any technical data subject to EAR or ITAR

SERVICE ENGINEERING
Otis Elevator Company
Bloomfield, Connecticut USA

Unpublished Work—© Otis Elevator Co.; 2021

History

Leaflet Description

This SPL covers car door system components used primarily when QL door operators were specified on the elevator in question. For applied hanger assemblies prior to 1978, see SPL C-1010. For integral car door hanger system assemblies, see SPL 19-6178CA. For hoistway car door hanger system assemblies, see component code 25 SPLs.

Leaflet Revisions

Date Revised	Subject Matter Expert	Reason for Revision
July 1, 1999	Duane Stupienski	New SPL
January 1, 2001	Duane Stupienski	Minor edits, pp. 6 & 7
February 10, 2021	Pete Kelley	Added Refresh Kit p/ns

Related Drawings

Drawing No.
6178CH
6178CJ
6178CK
2-389BA

Related Documents

Document ID	Title
SPL 19-6178CA	Integral Car Door Hanger System
SPL C-1010	AU: Hanger
TIP 21.2-4	Replacement for 456CX4 Door Hanger Roller
TIP 23.3-3	Door Hanger Rollers - Roller Profile Squeaking Roller Problem
TIP 21.2-5	Aircord Drive Sheave Replacement

Subject Matter Expert

Name	Department	
Pete Kelly	OSC Service Engineering	

About Spare Parts Leaflets...

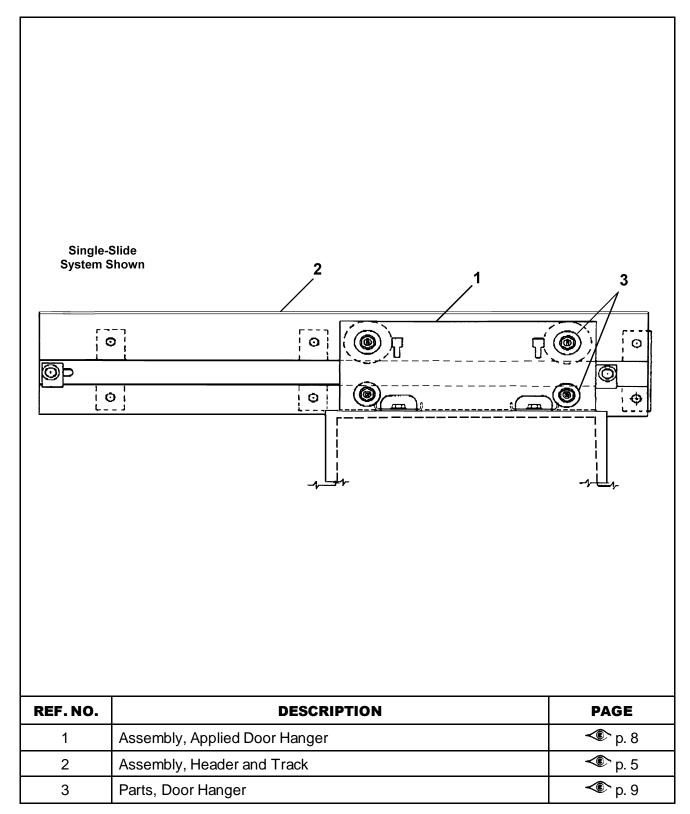
This document lists the lowest replaceable units (LRUs) for the standard version of the product. The LRUs are chosen by a team of Otis associates representing engineering and manufacturing.

While goal of this document is to make parts identification as easy as possible, the document cannot be all-inclusive. Elevator and escalator contracts classified as "special" or "custom" are not addressed here. For such contracts, please refer to specified information, the contract folder, TIPs, Field Education Articles, Construction Letters, etc. for further information.

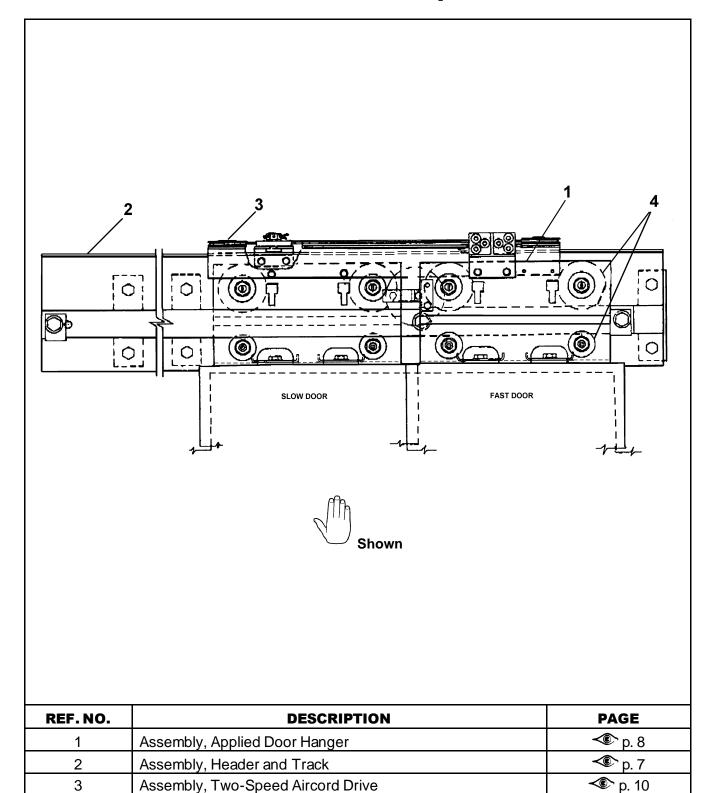
If you have any suggestions about this document, please contact the subject matter expert listed on this page.

Type 6178CH/CJ Single-Slide and 19-6178CH

Center-Opening Door Components



Type 6178CK Two-Speed Door Components



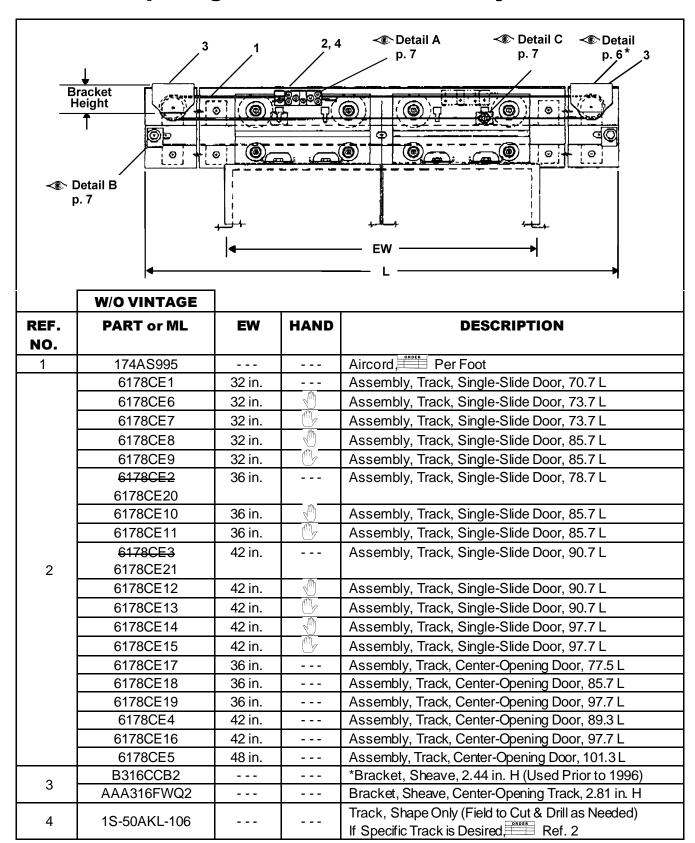
Parts, Door Hanger

4

◆ p. 9

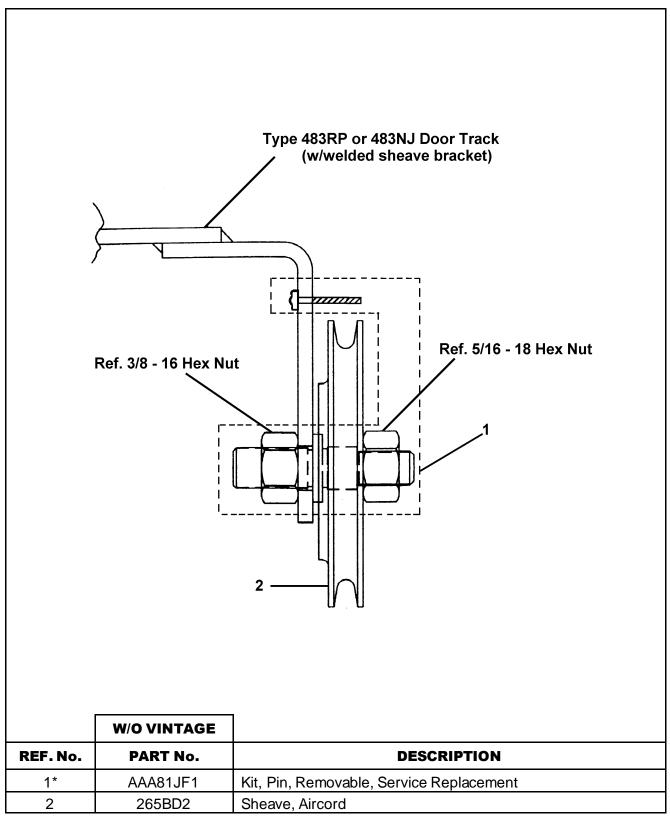
Type 6178CE Single-Slide &

Center-Opening Header/Track Assembly



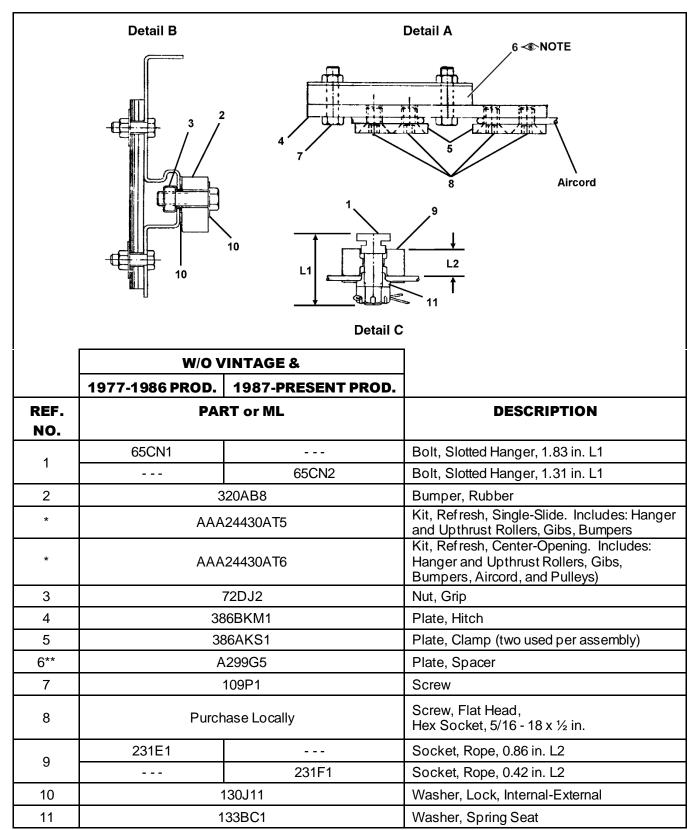
*NOTE: For welded aircord sheave bracket (sheave replacement), removable pin, p. 6.

Removable Pin



^{*} Replaces pulley assembly on formerly welded bracket design when ordered w/ Ref 2. TIP 21.2-5, Aircord Drive Sheave Replacement.

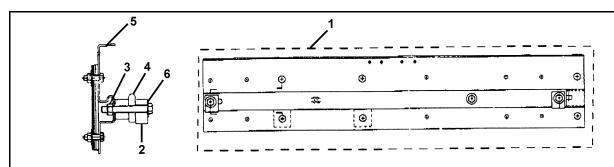
Single-Slide and Center-Opening 6178CE Header/Track Components



^{*} Part not shown.

^{**} Plate not present after November 1996.

Two-Speed Header/Track Assembly



EW = Entrance Width

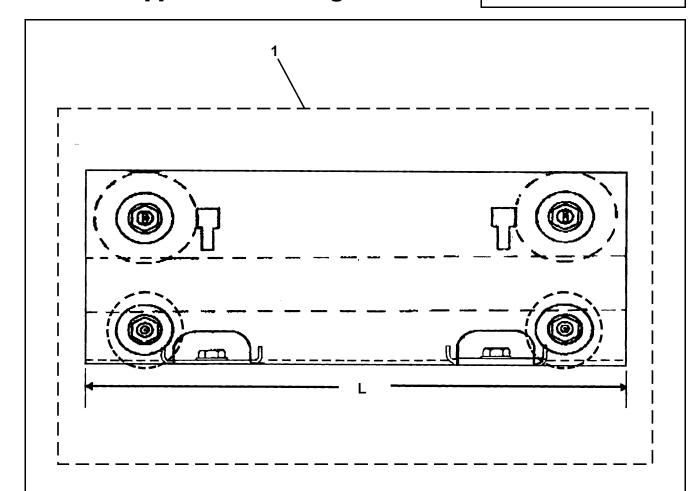
				EW = Entrance Width
	W/O VINTAGE			
REF. NO.	PART or ML	EW	HAND	DESCRIPTION
	6178CD15	42 in.		Assembly, Track, 69.3 L
	6178CD6	42 in.	(Assembly, Track, 69.7 L
	6178CD7	42 in.	0	Assembly, Track, 69.7 L
	6178CD2	42 in.	D	Assembly, Track, 85.7 L
	6178CD3	42 in.	0	Assembly, Track, 85.7 L
	6178CD4	42 in.	(Assembly, Track, 97.7 L
	6178CD5	42 in.	0	Assembly, Track, 97.7 L
1	6178CD13 6178CD1 6178DE14 6178CD16	48 in.		Assembly, Track, 78.3 L Some Field Drilling Required
	6178CD8	48 in.	(Assembly, Track, 85.7 L
	6178CD9	48 in.	B	Assembly, Track, 85.7 L
	6178CD10	48 in.	(Assembly, Track, 97.7 L
	6178CD11	48 in.	0	Assembly, Track, 97.7 L
	6178CD17	54 in.		Assembly, Track, 87.3 L
2	320AB8			Bumper
**	AAA24430AT7			Kit, Refresh. Includes: Hanger and Upthrust Rollers, Gibs, Bumpers, Relating Clip
3	72DJ2			Nut, Grip
	50ADF1-162			* Track, Fast, 162 in. L (shape only - field to cut & drill to suit)
4	483RL2	42 in.		Track, Fast, 67.2 in. L
	483RL1	48 in.		Track, Fast, 76.2 in. L
	483RL3	54 in.		Track, Fast, 85.2 in. L
5	1S-50AKL-106			* Track, Slow, 106 in. L (formed header, shape only - field to cut & drill to suit)
6	130J11			Washer, Lock, Internal-External

^{*} NOTE: For other than standard tracks (Ref. 1), consult contract records.

^{**} Part not show

_			
Page 8	February	10,	2021

Applied Door Hangers

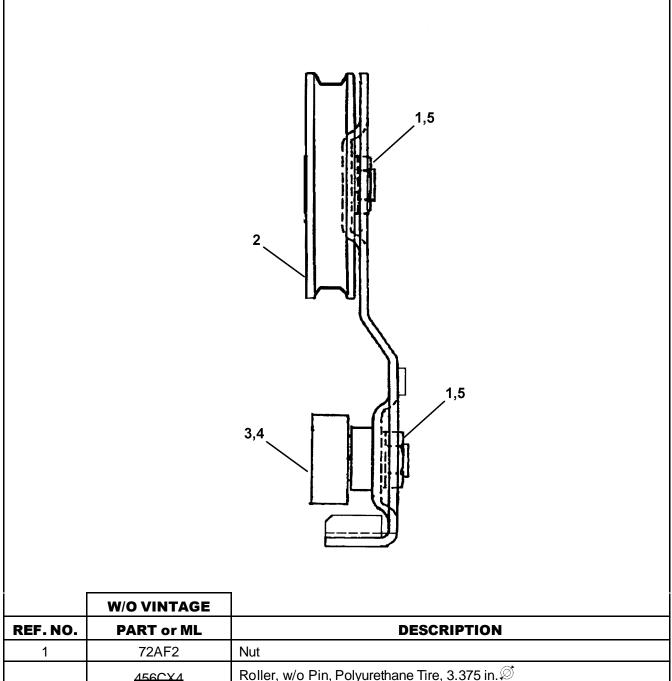


EW = Entrance Width

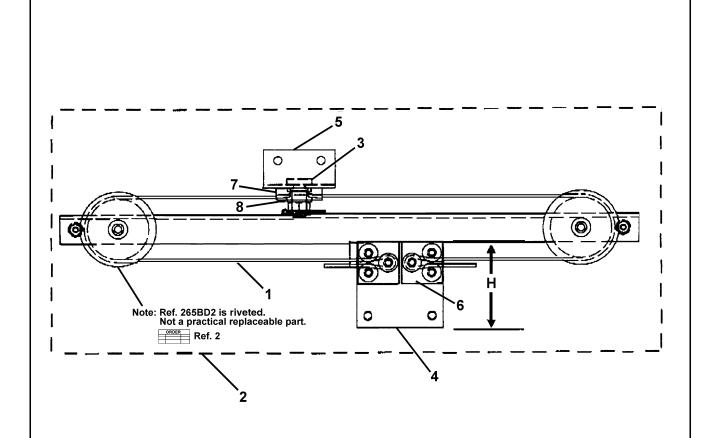
NOTE: For contract special lengths, ◆ drawing 2-389BA.

	W/O VINTAGE				
REF. NO.	PART or ML	EW	LENGTH	DESCRIPTION	
	389BA6	32 in.	31.5 in.	Assembly, Hanger, Single-Slide Door	
	389BA8	36 in.	35.5 in.	Assembly, Hanger, Single-Slide Door	
	389BA10	42 in.	41.5 in.	Assembly, Hanger, Single-Slide Door	
	389BA12	36 in.	17.12 in.	Assembly, Hanger, Center-Opening Door	
	389BA2	42 in.	20.12 in.	Assembly, Hanger, Center-Opening Door & Two- Speed Slow Door	
1	389BA4	48 in.	23.12 in.	Assembly, Hanger, Center-Opening Door & Two-Speed Slow Door	
	389BA19	42 in.	20.12 in.	Assembly, Hanger, Two-Speed Fast Door	
	389BA20	48 in.	23.12 in.	Assembly, Hanger, Two-Speed Fast Door	
	389BA36	54 in.	26.12 in.	Assembly, Hanger, Two-Speed Slow Door	
	389BA37	54 in.	26.12 in.	Assembly, Hanger, Two-Speed Fast Door	

Door Hanger Rollers



	W/O VINTAGE	
REF. NO.	PART or ML	DESCRIPTION
1	72AF2	Nut
2	4 56CX4 456EW1	Roller, w/o Pin, Polyurethane Tire, 3.375 in.
		Roller, w/ Integral Eccentric Pin, Polyurethane Tire, 3.375 in.
	456EW2	Roller, w/ Reversible Eccentric Pin, Polyurethane Tire, 3.375 in.
3	456CP1	Roller, Upthrust, Polyurethane Tire, 1.38 in.
4	456EK1	Roller, Upthrust, Polyurethane Tire, 1.38 in. (for two-speed fast door, special shallow clearance)
5	Purchase Locally	Washer, Lock, 1/2 in.



ļ	-	_	
	W/O VINTAGE		
REF. NO.	PART or ML	DESCRIPTION	
1	174AS995	Aircord, Per Foot	
	6178CG2	Assembly, Aircord, Complete, 42 in. Opening, 33.4 in. L	
	6178CG4	Assembly, Aircord, Complete, 42 in. Opening, 34.2 in. L	
2	6178CG1	Assembly Airpord Complete 49 in Opening 27.2 in I	
	6178CG5	Assembly, Aircord, Complete, 48 in. Opening, 37.2 in. L	
	6178CG6	Assembly, Aircord, Complete, 54 in. Opening, 40.2 in. L	
3	65CN2	Bolt, T-Slotted	
4	316DEV1	Bracket, 3.01 in. H	
4	316DEV2	Bracket, 3.08 in. H, Post-April 1998 Production	
5	316CTF2	Bracket	
6	386AKS1	Plate, Clamp	
7	231F1	Socket, Rope	
8	133BC1	Washer, Spring Seat	