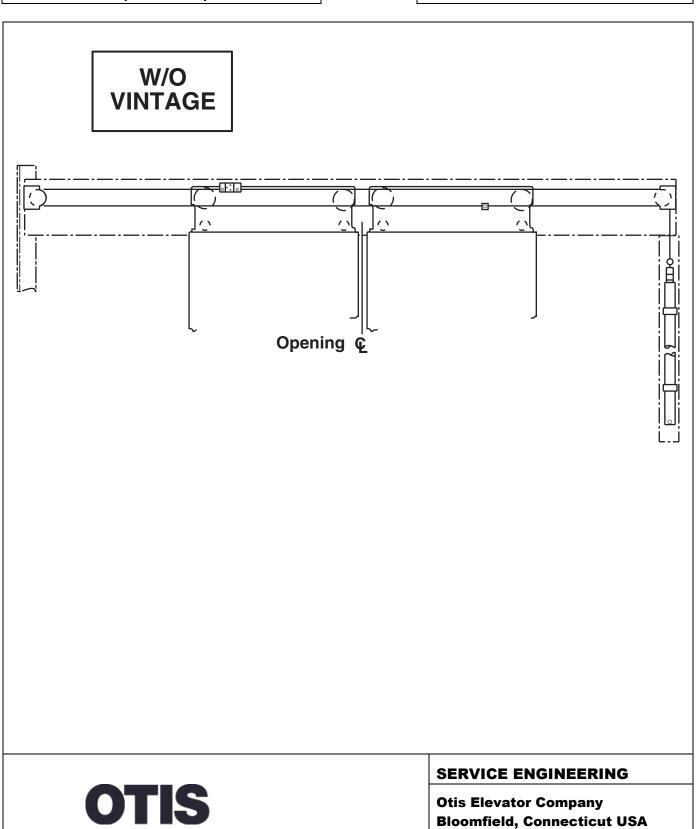
Door Closer, Hoistway for QL and OVL-HPM Door Operator Systems

Spare Parts Leafle	t
--------------------	---

26-6331BR

May 1, 2000 / Page 1 of 6



History
26-6331BR
First Published: May 1, 2000

for QL and OVL-HPM Door Operator Systems

REVISED DATE	RESPONSIBLE ENGINEER	PRIMARY REASON FOR REVISION	
May 1, 2000	Duane Stupienski	Initial Release	

Leaflet Description

The parts leaflet describes the lowest replacement units for the indicated types of door closers. These door closers currently have application to the QL and OVL-HPM type door operator drive systems.

RELATED LEAFLET NUMBERS	TITLES
26-AAA23402L	Door Weight Closer
26-YXJO6940BL	Door Closer, Weighted, MRQ

DRAWING REFERENCES	DRAWING REFERENCES
6331BR, A6331BR, B6331BR: Center-Opening Doors Door Closer	AAA23402L, Door Weight Closer
6331BS, B6331BS: Single-Slide Door Closer	AAA6940BR, Door Weight Closer
AAA6331CB: 2-Speed Doors Door Closer	AYXJO6940BL, Door Weight Closer

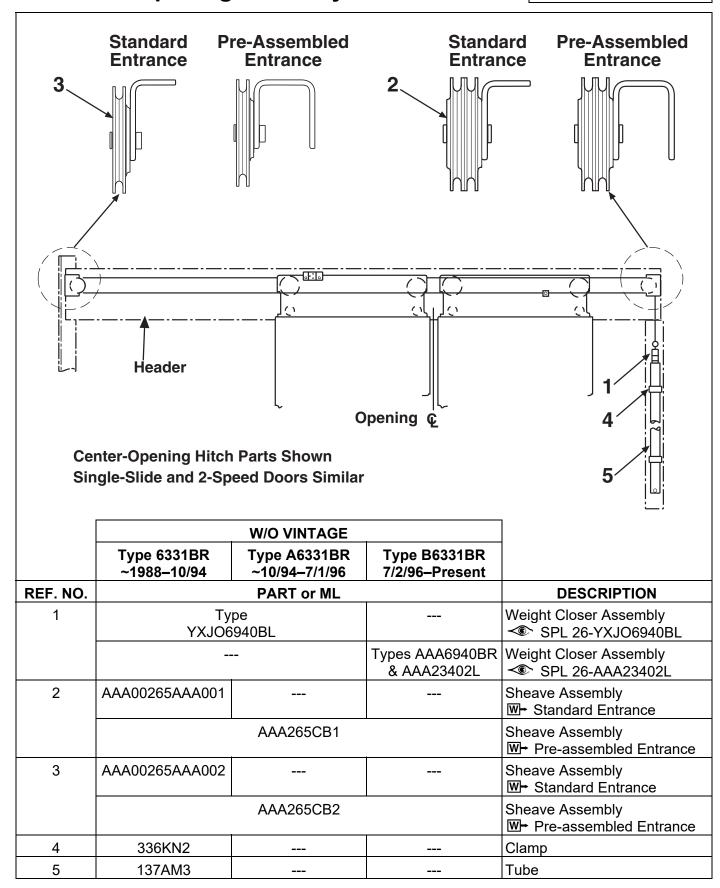
RELATED DOCUMENT NUMBERS	TITLES

This Spare Parts Leaflet (SPL) is prepared to assist you in determining the Lowest Replaceable Units (LRU) supported by the Otis Service Center for the standard version of the product titled on the preceding page. The parts are chosen by Otis associates from: Engineering, Field Engineering, Service Engineering, and Manufacturing. We attempt to make part identification as easy as possible. The SPL, however, cannot be all inclusive. Elevator and escalator contracts classified as either "special" or "custom" are not addressed. Alternative sources of information such as: the Contract Folder, Technical Information Publications, Field Education Articles, Construction Letters, etc. may give the information you are after. You live in the real world of maintaining your elevator and escalator contracts. On a daily basis, situations arise regarding parts identification and at times, for some reason, the part you need is not in the SPL. If you think a standard part not listed should be—let us know. We will respond.

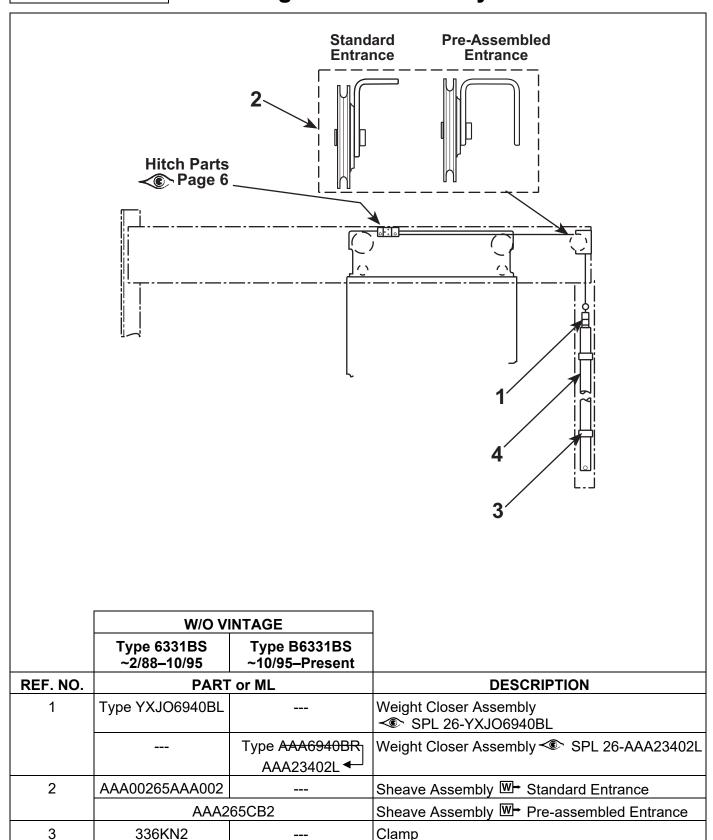
Duane Stupienski-Service Engineering

Center-Opening Hoistway Door Closer

26-6331BR



Single-Slide Hoistway Door Closer



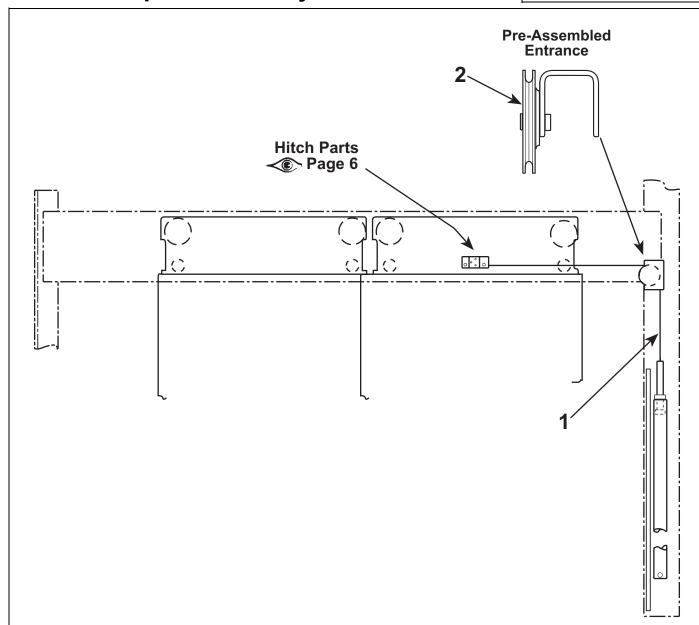
Tube

Page 4 May 1, 2000

137AM3

4

Unpublished Work—Otis Elevator Co.; 2000

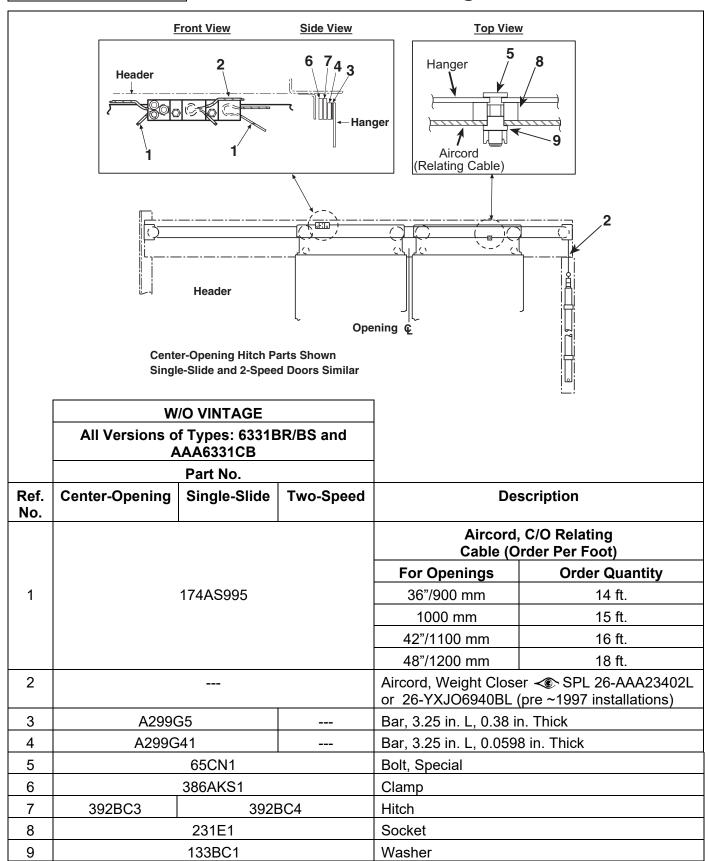


NOTE: Pre 1995 two-speed closer systems used either sill mounted spring closers (SPLs: 26-JO6940BH or 26-AAA6940BM) or spirator closers

(see SPL: 27-C6940AP).

	W/O VINTAGE Type AAA6331CB POST 1995	
REF. NO.	PART or ML	DESCRIPTION
1	Type AAA6940BR	Weight Closer + Cable Assembly SPL 26-AAA23402L
	AAA23402L ◀—	
2	AAA265CB2	Sheave Assembly <u>W</u> → Pre-assembled Entrance

Door Closer & Relating Cable Hitch Parts



Page 6 May 1, 2000

Unpublished Work—Otis Elevator Co.; 2000