Spare Parts Leaflet 31-AAA396PJ

June 14, 2023 / Page 1 of 19

W/O VINTAGE



OTIS

This document does not contain any technical data subject to EAR or ITAR

SERVICE ENGINEERING
Otis Elevator Company
Bloomfield, Connecticut USA

Unpublished Work—© Otis Elevator Co.; 2023

History

Leaflet Description

This fixture applies to the hydraulic and traction product fixtures.

Leaflet Revisions

Date Revised	Subject Matter Expert	Reason for Revision
June 21, 2006	Joseph Zych	New SPL initial release
March 31, 2021	Vadzim Fedarenka	Added pictures, keyswitch housing descriptions, housing marking tables, housing label: signage
March 16, 2022	Vadzim Fedarenka	Added p/ns AAA396PJ233 & 234 on pp. 11 & 19
June 14, 2023	Vadzim Fedarenka	Corrected mount location for AAA396PJ150 (was COP) on p. 8; Corrected housing type for AAA396PJ210 (was II) on p. 10

Related Drawings

Drawing No.	Title	Drawing No.	Title
AAA396PJ	Housing, Keyswitch	AAA102AYK	Label, Keyswitch Housing

Related Documents

Document ID	Title
SPL 32-AAA23851A	Hall Option Assembly, Landing Fixture, Keyswitch
TIP 4.0-39	Keyswitch Resurface Labeling

Subject Matter Expert

Name	Department
Vadzim Fedarenka	OSC Service Engineering

About Spare Parts Leaflets...

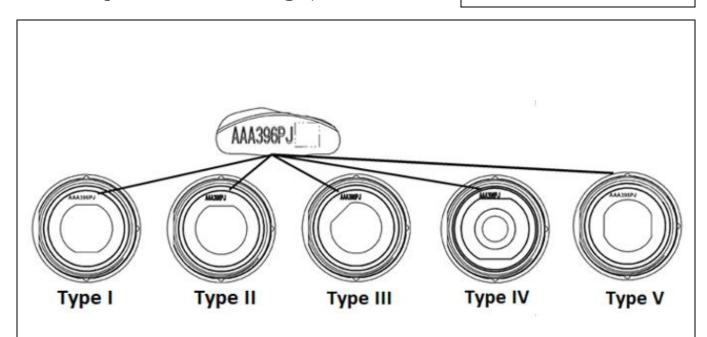
This document lists the lowest replaceable units (LRUs) for the standard version of the product. The LRUs are chosen by a team of Otis associates representing engineering and manufacturing.

While goal of this document is to make parts identification as easy as possible, the document cannot be all-inclusive. Elevator and escalator contracts classified as "special" or "custom" are not addressed here. For such contracts, please refer to specified information, the contract folder, TIPs, Field Education Articles, Construction Letters, etc. for further information.

If you have any suggestions about this document, please contact the subject matter expert listed on this page.

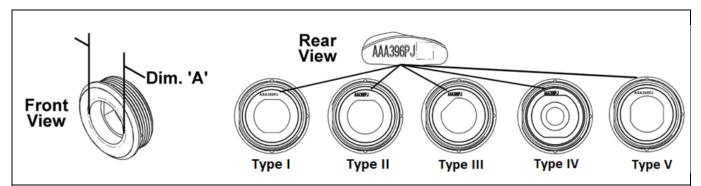
Keyswitch Housings, BLANK

31-AAA396PJ



Part No	Туре	Color	Use with Lock or Keyswitch Type
AAA396PJ1	I	Black	AAA431AF, AAA634D, AAA634F, 6410W
AAA396PJ2	I	Black	AAA431AK
AAA396PJ3	II	Black	AAA00431AAF
AAA396PJ4	I	Black	FAA431R
AAA396PJ5	I	Red	AAA431AF, AAA634D, AAA634F, 6410W
AAA396PJ6	I	Red	AAA431AK
AAA396PJ7	II	Red	AAA00431AAF
AAA396PJ8	I	Red	FAA431R
AAA396PJ9	III	Blue	AAA634C
AAA396PJ10	I	Blue	FAA431R
AAA396PJ85	IV	Black	6599F
AAA396PJ93	V	Red	AAA634D
AAA396PJ153	I	Black	AAA431AK
AAA396PJ191	I	Blue	AAA431AF
AAA396PJ192	I	Black	AAA431AK
AAA396PJ195	I	Yellow	AAA431AF, AAA634D, AAA634F, 6410W
AAA396PJ196	I	Yellow	AAA431AK
AAA396PJ197	II	Yellow	AAA00431AAF

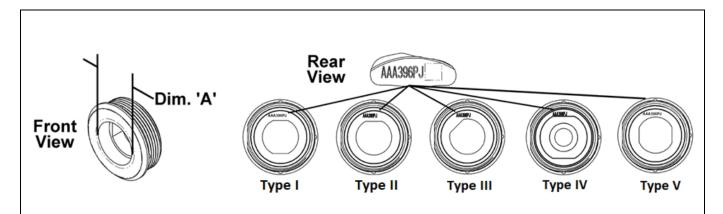
Keyswitch Housings



Function	PART No.	Туре	Mat'l Color	Text Color	Dim. 'A' (mm)	Mount Location
Elevator Communication Failure (BLANK)	AAA396PJ1	I	Black		22.30	Hall Option Box (HOB)
Attendant Service						
Floor Lockout (Only Labeled ON/OFF)	AAA396PJ11	I	Black	White	22.30	
Inspection Initiation (Only Labeled ON/OFF)						
Attendant Service (French)						
Emergency Hospital (French)						
Floor Lockout (Only Labeled ON/OFF) (French)	AAA396PJ12	ı	Black	White	22.30	COP Series 5 Type
In-Car Stop (French)						AAA25000DM only.
Independent Service (French)						
Inspection Initiation (Only Labeled ON/OFF)						
Floor Lockout (French)	AAA396PJ12 *	I	Black	White	22.30	
In-Car Stop Keyswitch	AAA396PJ13	I	Black	White	22.30	
Light (International Marking)	AAA396PJ15		Black	White	22.30	
Single Speed Fan (Discrete Hydro)	AAAS90F315	'	Diack	vviille	22.30	
Fire Recall, SES Phase I, A17.1 2000	AAA396PJ16	I	Red	White	22.30	
Fire Recall, SES Phase I, Pre 2000	- AAA396PJ17		Red	White	22.30	
Fire Recall, SES Phase I (SC)	AAAS90FJ17	'	Red	vviille	22.30	
Fire Recall, SES Phase I, B44-00 (French)	AAA396PJ18	I	Red	White	22.30	
Fire Recall, SES Phase I (NYC)	AAA396PJ19	I	Red	White	25.50	HOB
Fire Recall, SES Phase I, Pre 2000 (CT)	AAA396PJ20	II	Red	White	22.30	
Fire Recall, SES Phase I, Pre 2006 (MA or ME)	AAA396PJ21	I	Red	White	25.50	
Fire Recall, SES Phase I (RI)	AAA396PJ23	I	Red	White	22.30	
Fire Recall Remote, SES Phase I, A17.1-2000	AAA396PJ24	I	Red	White	22.30	HOB or Lobby Panel
Fire Recall Remote, SES Phase I, Pre 2000	AAA396PJ25	I	Red	White	22.30	Fallel

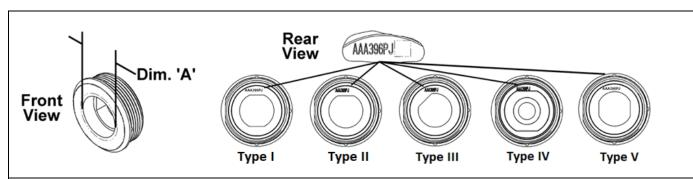
^{*} When ordering, indicate floor numbers.

31-AAA396PJ



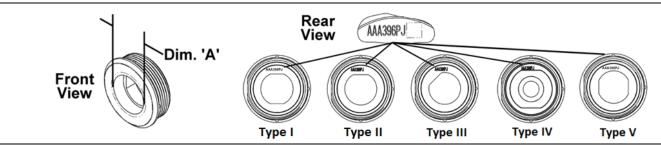
Function	PART No.	Туре	Mat'l Color	Text Color	Dim. 'A' (mm)	Mount Location
Fire Recall Remote, SES Phase I, <i>B44-00</i> (French)	AAA396PJ26	I	Red	White	25.50	
Fire Recall Remote, SES Phase I (NYC)	AAA396PJ27	I	Red	White	25.50	
Fire Recall Remote, SES Phase I (MA or ME) Fire Recall Remote, SES Phase I (Chicago)	AAA396PJ28	ı	Red	White	25.50	HOB or Lobby Panel
Fire Recall Remote, SES Phase I (CT)	AAA396PJ29	П	Red	White	25.50	
Fire Recall Remote, SES Phase I (RI) Fire Recall Remote, SES Phase I (SC)	AAA396PJ31	ı	Red	White	22.30	
Fire Operation, SES Phase II	AAA396PJ33	ı	Red	White	22.30	
Fire Operation, SES Phase II (French)	AAA396PJ35	ı	Red	White	22.30	
Fire Operation, SES Phase II (CHICAGO)	AAA396PJ36	I	Red	White	25.50	COP Series 5 Type AAA25000DM only.
Fire Operation, SES Phase II (CT)	AAA396PJ37	П	Red	White	22.30	
Fire Operation, SES Phase II (MA, ME, NH, NJ)	AAA396PJ38	I	Red	White	25.50	
Fire Operation, SES Phase II (NYC)	AAA396PJ39	I	Red	White	25.50	
Fire Operation, SES Phase II (RI) Fire Operation, SES Phase II (SC)	AAA396PJ40	I	Red	White	22.30	
Fire Operation, SES Phase II (PA)	AAA396PJ41	I	Red	White	22.30	
Emergency Power, Elevators 1 & 2 Emergency Power, Elevators 1 & 2 (SC)	AAA396PJ43	I	Black	Red	22.30	
Emergency Power, Elevators as Spec. Emergency Power, Elevators as Spec. (SC)	AAA396PJ44	I	Black	Red	22.30	
Emergency Power, Elevators 1 & 2 (French)	AAA396PJ45	I	Black	Red	22.30	
Emergency Power, Elevators as Spec. (French)	AAA396PJ46	I	Black	Red	22.30	HOB or Lobby
Emergency Power, Elevators 1 & 2 (CHICAGO)	AAA396PJ47	_	Dlook	Dod	25 50	Panel
Emergency Power, Elevators as Spec. (MA, ME, NH, NJ)	AAASSOPJ47	1	Black	Red	25.50	
Emergency Power, Elevators as Spec. (CHICAGO)	A A A 200 D 140		Disal	Dad	25.50	
Emergency Power, Elevators as Spec. (MA or ME or NH or NJ)	AAA396PJ48	'	Black	Red	25.50	

Keyswitch Housings



Function	PART No.	Туре	Mat'l Color	Text Color	Dim. 'A' (mm)	Mount Location
Emergency Power, Elevators 1 & 2 (CT)	AAA396PJ49	II	Black	Red	22.30	
Emergency Power, Elevators as Spec. (CT)	AAA396PJ50	П	Black	Red	22.30	HOB or Lobby
Emergency Power, Elevators 1 & 2 (RI)	AAA396PJ55	I	Black	Red	22.30	Panel
Emergency Power, Elevators as Spec. (RI)	AAA396PJ56	I	Black	Red	22.30	
Emergency Power (NYC)	AAA396PJ57	I	Black	Red	25.50	Cabinet
2 Speeds Fan (International Marking)	AAA396PJ58	I	Black	White	22.30	
Independent Service	AAA396PJ59	I	Black	White	22.30	COP Series 5
Emergency Hospital	AAA396PJ61	I	Black	White	22.30	Type
Secure Access	AAA396PJ63	I	Black	White	22.30	AAA25000DM
Secure Access (French)	AAA396PJ64	I	Black	White	22.30	only.
EMT, Emergency Medical (MA)	AAA396PJ65	III	Blue	White	22.30	
EMT, Emergency Medical (MA)	AAA396PJ66	III	Blue	White	22.30	
Express Priority	AAA396PJ69	I	Black	White	22.30	НОВ
Express Priority (French)	AAA396PJ70	AAA396PJ70	I Black	White	22.30	
Express Filonty (French)	AAA396PJ131	'	Diack	vviiite	22.30	
Group Security	AAA396PJ71	I	Black	White	22.30	HOB or Lobby
Group Security (French)	AAA396PJ72	I	Black	White	22.30	Panel
Car to Lobby	AAA396PJ73	I	Black	White	22.30	Lobby Panel
Car to Lobby (French)	AAA396PJ74	I	Black	White	22.30	Lobby Farier
Up Hall Call Registration	AAA396PJ75	I	Black	White	22.30	
Up Hall Call Registration (French)	AAA396PJ76	I	Black	White	22.30	
Down Hall Call Registration	AAA396PJ77	I	Black	White	22.30	НОВ
Down Hall Call Registration (French)	AAA396PJ78	I	Black	White	22.30	ПОВ
Hall Button Cutout	AAA396PJ79	I	Black	White	22.30	
Hall Button Cutout (French)	AAA396PJ80	I	Black	White	22.30	1
Power Keyswitch	AAA396PJ81	I	Black	White	22.30	Labby Danal
Power Keyswitch (French)	AAA396PJ84	I	Black	White	22.30	Lobby Panel
Firemen's Phone Jack	AAA396PJ86	IV	Black	White	30.10	
Firemen's Phone Jack (French)	AAA396PJ87	IV	Black	White	30.10	HOB or COP
Firemen's Phone Jack (Bilingual)	AAA396PJ88	IV	Black	White	30.10	
Fire Recall, SES Phase I (NH)	AAA396PJ90	I	Red	White	25.50	HOB

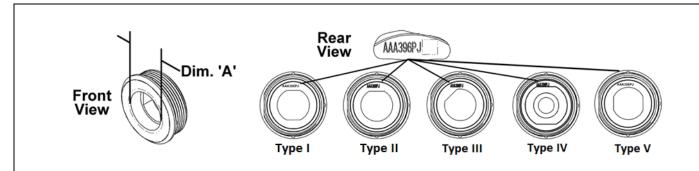
31-AAA396PJ



Function	PART No.	Туре	Mat'l Color	Text Color	Dim. 'A' (mm)	Mount Location
Fire Recall Remote, SES Phase I (NH)	AAA396PJ91	I	Red	White	25.50	HOB or Lobby Panel
2 Speeds Fan	AAA396PJ94	I	Black	White	22.30	
Fire Recall, SES Phase I (SC)	AAA396PJ95	I	Red	White	22.30	
Fire Recall Remote, SES Phase I (SC, RI)	AAA396PJ96	I	Red	White	22.30	COP Series 5
Fire Operation, SES Phase II (SC)	AAA396PJ97	I	Red	White	22.30	NOTE: Type
Fire Recall, SES Phase I (RI)	AAA396PJ98	I	Red	White	22.30	AAA25000DM
Fire Operation, SES Phase II (RI)	AAA396PJ99	I	Red	White	22.30	only.
Fire Recall, SES Phase I (CT)	AAA396PJ100	1	Red	White	22.30	
Fire Recall Remote, SES Phase I (CT)	AAA396PJ101	I	Red	White	22.30	
Fire Operation, SES Phase II (CT)	AAA396PJ102 AAA396PJ131	I	Red	White	22.30	НОВ
1 Speed Fan	AAA396PJ113	1	Black	White	22.30	
1 Speed Fan (French)	AAA396PJ114	I	Black	White	22.30	
2 Speeds Fan (0, I, II)	AAA396PJ115	I	Black	White	22.30	
2 Speeds Fan (GeN2) (II, 0, I)	AAA396PJ116	I	Black	White	22.30	
2 Speeds Fan (0, I, II) (French)	AAA396PJ117	I	Black	White	22.30	COP Series 2
2 Speeds Fan (GeN2) (II, 0, I) (French)	AAA396PJ118	I	Black	White	22.30	Type
Floor Lockout	AAA396PJ119 *	I	Black	White	22.30	AAA25000DR only.
Floor Lockout (French)	AAA396PJ120 *	I	Black	White	22.30	Sy.
Emergency Medical	AAA396PJ121	Ш	Blue	White	22.30	
Fire Operation, SES Phase II, A17.1-2000	AAA396PJ122	I	Red	White	22.30	
Fire Operation, SES Phase II, A17.1-2000 (French)	AAA396PJ123	I	Red	White	22.30	
Fire Service, Pre-2000	AAA396PJ124	I	Red	White	22.30	
Fire Service, Pre-2000 (RI)	AAA396PJ125	I	Red	White	22.30	COP Series 2
Fire Operation, A17.1 2000 (RI)	AAA396PJ126	V	Red	White	22.30	Type AAA25000DR only.
Fire Operation, A17.1 2000 (SC)	AAA396PJ127 AAA396PJ135	V	Red	White	22.30	
Fire Operation, SES Phase II, A17.1-2000 (CT)	AAA396PJ128 AAA396PJ134	II	Red	White	22.30	НОВ

^{*} When ordering, indicate floor numbers.

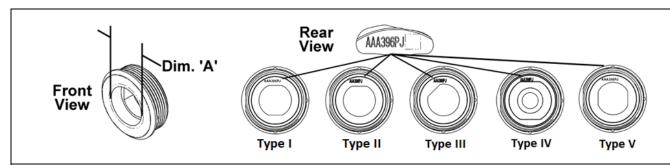
Keyswitch Housings



Function	PART No.	Туре	Mat'l Color	Text Color	Dim. 'A' (mm)	Mount Location
Fire Operation, SES Phase II, (MA, ME, NH)	AAA396PJ129	I	Red	White	25.50	COP Series 2 Type AAA25000DR only.
Express Priority (French)	AAA396PJ131	I	Black	White	22.30	1100
Fire Recall, SES Phase I, A17.1-2000 (CT)	AAA396PJ132	II	Red	White	22.30	HOB
Fire Recall Remote, SES Phase I (CT)	AAA396PJ133	II	Red	White	22.30	Lobby Panel
Fire Operation, SES Phase II, A17.1-2000 (CT)	AAA396PJ134	II	Red	White	22.30	COP Series 2
Fire Operation, SES Phase II, A17.1-2000 (SC)	AAA396PJ135	V	Red	White	22.30	Type AAA25000DR only.
Floor Lockout	AAA396PJ136 *	I	Black	White	22.30	COP Series 5
Fire Operation, SES Phase II, A17.1-2006 (French)	AAA396PJ137	II	Red	White	22.30	СОР
Fire Recall, SES Phase I, A17.1-2006 (French)	AAA396PJ138	II	Red	White	22.30	
Fire Recall Remote, SES Phase I, A17.1-2006 (French)	AAA396PJ139	II	Red	White	22.30	1
Emergency Power, Elevators 1 & 2, A17.1-2006 (French)	AAA396PJ140	II	Black	Red	22.30	HOB or Lobby Panel
Emergency Power, Elevators as Spec., A17.1-2006	AAA396PJ141	II	Black	Red	22.30	
Emergency Power, Elevators as Spec., A17.1-2006 (French)	AAA396PJ142	II	Black	Red	22.30	
Inspection Operation	AAA396PJ143	I	Black	White	22.30	COP Series 5 Type AAA25000DM only.
Emergency Power, A17.1 – 2006 (see pp.17-18 for Housing marking)	AAA396PJ144-149	III	Black	Red	22.30	Hall, for OSC Use only
Access	AAA396PJ150	I	Black	White	22.30	Hall / Jamb
Fan / Light	AAA396PJ151	I	Black	White	22.30	COP
Access (French)	AAA396PJ152	I	Black	White	22.30	HOB
Emergency Power, Elevators 1 & 2	AAA396PJ154	I	Black	Red	25.50	HOB, GEN 2
Emergency Power, Elevators as Spec.	AAA396PJ155	I	Black	Red	25.50	TIOD, GLIV Z

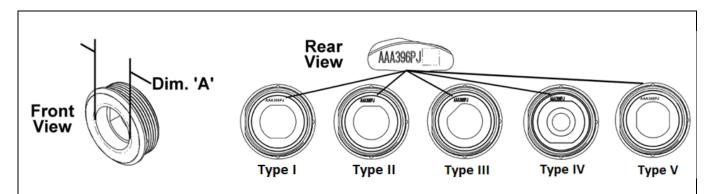
^{*} When ordering, indicate floor numbers.

31-AAA396PJ



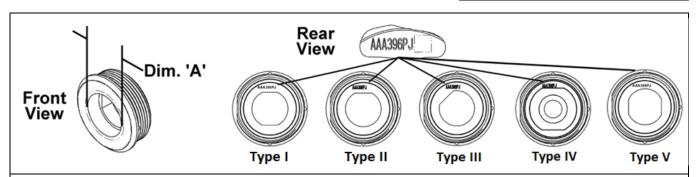
P	DADT N		Mat'l	Text	Dim. 'A'	Mount
Function	PART No.	Туре	Color	Color	(mm)	Location
Hoistway Access Detection Reset	AAA396PJ156	I	Black	White	22.30	
Key Call	AAA396PJ157	I	Black	White	22.30	HOB, GEN 2
COP Lockout	AAA396PJ158	I	Black	White	22.30	COP Series 5 Type AAA25000DM COP only, GEN 2.
Emergency Power, Elevators as Spec., A17.1–2006, FEOK1-BFD1-AZFS-UTF-Keys	AAA396PJ159	I	Black	Red	22.30	Hall, for OSC
Emergency Power, A17.1–2006, YALE Locks (see pp.17-18 for Housing marking)	AAA396PJ160-166	I	Black	Red	25.50	Use only
Emergency Light Test	AAA396PJ167	I	Black	White	22.30	COP
Emergency Light Test (French)	AAA396PJ168	1	Black	White	22.30	COP
Elevator Communication Failure	AAA396PJ169	I	Black	White	22.30	Hall, for OSC Use only
2 Speeds Fan (Spanish)	AAA396PJ170	I	Black	White	22.30	COP, for OSC Use only
Light (Spanish)	AAA396PJ171	I	Black	White	22.30	
Fire Service (Spanish)	AAA396PJ172	I	Red	White	22.30	
Fire Service (Spanish)	AAA396PJ173	I	Red	White	22.30	Hall, for OSC Use only
Independent Service (Spanish)	AAA396PJ174	I	Black	White	22.30	
Attendant Service (Spanish)	AAA396PJ175	I	Black	White	22.30	
Card Reader	AAA396PJ176	I	Black	White	22.30	
Fan / Light	AAA396PJ177	I	Black	White	22.30	
Park and Shutdown	AAA396PJ178	I	Black	White	22.30	
Voice / Tone	AAA396PJ179	I	Black	White	22.30	
Swing Car	AAA396PJ180	I	Black	White	22.30	COP, for OSC
Hoistway Vent	AAA396PJ181	I	Black	White	22.30	Use only
CODE Blue	AAA396PJ182	I	Blue	White	22.30	
Sabbath	AAA396PJ183	I	Black	White	22.30	
3 Speeds Fan	AAA396PJ184	I	Black	White	22.30	
3 Speeds Fan (French)	AAA396PJ185	I	Black	White	22.30	
Card Reader (French)	AAA396PJ186	I	Black	White	22.30	
Attendant Service	AAA396PJ187	I	Black	White	22.30	
Access, A17.1–2013	AAA396PJ188	I	Black	White	22.30	Hall / James
Access, A17.1-2013 (French)	AAA396PJ189	I	Black	White	22.30	Hall / Jamb
Terminal By-Pass	AAA396PJ190	I	Black	White	22.30	Hoistway

Keyswitch Housings



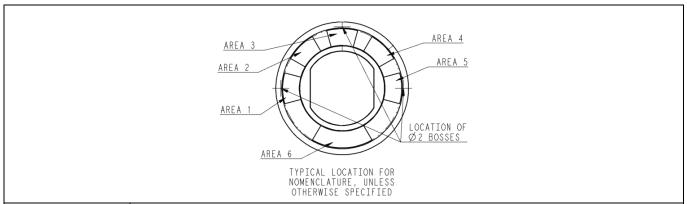
Function	PART No.	Туре	Mat'l Color	Text Color	Dim. 'A' (mm)	Mount Location
Emergency Power, Elevators 1 & 2	AAA396PJ193	I	Black	Red	25.50	Hall
Emergency Power, Elevators As Spec.	AAA396PJ194	I	Black	Red	25.50	Hall
Fire Recall, SES Phase I, Pre 2000, OEO Only	AAA396PJ199	ı	Yellow	Black	22.30	
Fire Recall, SES Phase I, OEO Only (SC)						
Fire Recall, SES Phase I, OEO only, B44-00 (French)	AAA396PJ200	I	Yellow	Black	22.30	НОВ
Fire Recall, SES Phase I, OEO Only (NYC)	AAA396PJ201	I	Yellow	Black	22.30	
Fire Recall, SES Phase I, OEO Only (CT)	AAA396PJ202	II	Yellow	Black	22.30	
Fire Recall, SES Phase I, OEO Only (NH)	AAA396PJ203	I	Yellow	Black	22.30	
Fire Recall, SES Phase I, OEO Only (SC)	AAA396PJ204	I	Yellow	Black	22.30	
Fire Recall, SES Phase I, OEO Only (RI)	AAA396PJ205	I	Yellow	Black	22.30	Hall
Fire Recall, SES Phase I, OEO only, A17.1-2006 (French)	AAA396PJ207	II	Yellow	Black	22.30	Hall
Car XX, Fire Recall, SES Phase I, A17.1-2000, OEO Only	AAA396PJ208	I	Yellow	Black	22.30	
Car XX, Fire Recall, SES Phase I, Pre 2000, OEO Only	A A A 206D 1200		V 11	51	05.50	1105
Car XX, Fire Recall, SES Phase I, OEO Only (SC)	AAA396PJ209	I	Yellow	Black	25.50	НОВ
Car XX, Fire Recall, SES Phase I, OEO Only (NYC)	AAA396PJ210	I	Yellow	Black	22.30	
Earthquake Hoistway Scan Switch	AAA396PJ211	I	Red	White	22.30	000
Earthquake Hoistway Scan Switch (CA)	AAA396PJ212	I	Black	White	22.30	COP
Car XX, Fire Recall, SES Phase I, OEO Only (SC)	AAA396PJ213	I	Yellow	Black	22.30	Hall
Car XX, Fire Recall, SES Phase I, OEO Only (RI)	AAA396PJ214	II	Yellow	Black	22.30	Hall
Bank, Fire Recall, SES Phase I, OEO Only (NYC)	AAA396PJ215	I	Red	White	25.50	
Group, Fire Recall, SES Phase I, Pre 2000, OEO Only	A A A 206D 1246		Dad	\\/h:4a	22.20	НОВ
Group, Fire Recall, SES Phase I, OEO Only (SC)	AAA396PJ216	I	Red	White	22.30	

31-AAA396PJ



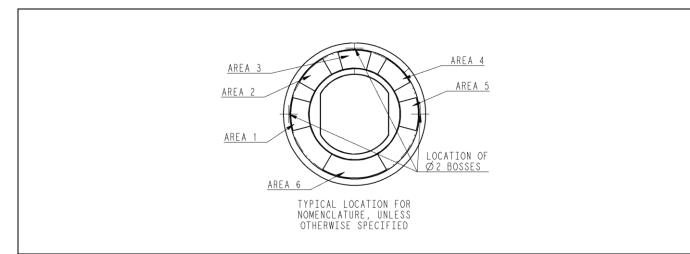
Function	PART No.	Туре	Mat'l Color	Text Color	Dim. 'A' (mm)	Mount Location
Group, Fire Recall, SES Phase I, OEO Only (CT)	AAA396PJ217	II	Red	White	22.30	НОВ
Group, Fire Recall, SES Phase I, A17.1-2000, OEO Only	AAA396PJ218	I	Red	White	22.30	HOB or Lobby Panel
Group, Fire Recall, SES Phase I, OEO Only (CT)	AAA396PJ219	II	Red	White	22.30	1100
Group, Fire Recall, SES Phase I, OEO Only (NH)	AAA396PJ220	I	Red	White	25.50	НОВ
Group, Fire Recall, SES Phase I, OEO Only (RI)	AAA396PJ221	I	Red	White	22.30	000
Group, Fire Recall, SES Phase I, OEO Only (SC)	AAA396PJ222	ı	Red	White	22.30	COP
Group, Fire Recall Remote, SES Phase I A17.1-2000, OEO Only	AAA396PJ223	I	Red	White	22.30	HOB or Lobby Panel
Group, Fire Recall Remote, SES Phase I, OEO Only (CHICAGO)	A A A 206D 1225) A // :-	05.50	
Group, Fire Recall Remote, SES Phase I, OEO Only (MA, ME)	AAA396PJ225	I	Red	White	25.50	Hall
Group, Fire Recall Remote, SES Phase I, OEO Only (CT)	AAA396PJ226	II	Red	White	22.30	
Group, Fire Recall Remote, SES Phase I, OEO Only (SC)	4.4.4.00.00					HOB or Lobby Panel
Group, Fire Recall Remote, SES Phase I, OEO Only (RI)	AAA396PJ227	l	Red	White	22.30	
Car XX, Fire Recall Switch, SES Phase I, OEO Only (NH)	AAA396PJ228	II	Yellow	Black	22.30	Hall
Group, Fire Recall Remote, SES Phase I, OEO Only (CT)	AAA396PJ229	II	Red	White	22.30	СОР
Bank, Fire Recall Remote Switch, SES Phase I, OEO Only (NYC)	AAA396PJ230	I	Red	White	25.50	Hall
Car XX, Fire Recall Switch, SES Phase I, OEO Only (CT)	AAA396PJ231	II	Yellow	Black	22.30	НОВ
Elevator Communications Failure	AAA396PJ233	I	Black	White	22.30	HOB
Elevator Communications Failure (French)	AAA396PJ234	I	Black	White	22.30	НОВ

Housing Marking Table



PART No	DESCRIPTION: Housing Markings (> pp. 4–11 for Keyswitch Housings)									
	Area 1	Area 2	Area 3	Area 4	Area 5	Area 6				
AAA396PJ11			off	on						
AAA396PJ12			arrêt	marche						
AAA396PJ13			stop	run						
AAA396PJ15			0	1						
AAA396PJ16		reset	off	on		FIRE RECALL				
AAA396PJ17		bypass	off	on		FIRE SERVICE				
AAA396PJ18		réarmement	arrêt	marche		RAPPEL DE SECOUR				
AAA396PJ19			norm	fire serv						
AAA396PJ20		bypass	off	on		FIRE SERVICE				
AAA396PJ21		bypass	off	on		FIRE SERVICE				
AAA396PJ23	bypass		off		on	FIRE SERVICE				
AAA396PJ24			off	on		FIRE RECALL				
AAA396PJ25			off	on		FIRE SERVICE				
AAA396PJ26			arrêt	marche		RAPPEL DE SECOUR				
AAA396PJ27		norm		fire serv						
AAA396PJ28			off	on		FIRE SERVICE				
AAA396PJ29			off	on		FIRE SERVICE				
AAA396PJ31			off		on	FIRE SERVICE				
AAA396PJ33		off	hold	on						
AAA396PJ35		arrêt	attente	marche						
AAA396PJ36			off	on						
AAA396PJ37		off	hold	on						
AAA396PJ38		off	hold	on						
AAA396PJ39		norm	hold	fireman service						
AAA396PJ40	off				on					
AAA396PJ41			off	on						

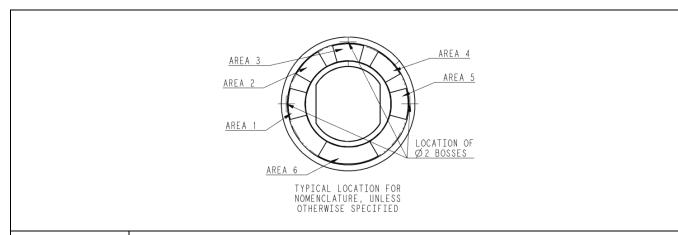
Housing Marking Table



PART No	DESCRIPTION: Housing Markings (pp. 4–11 for Keyswitch Housings)										
	Area 1 Area 2 Area 3		Area 4	Area 5	Area 6						
AAA396PJ43		1	auto	2		ELEVATOR EMERGENCY POWER					
AAA396PJ44		see note	auto	see note		ELEVATOR EMERGENCY POWER					
AAA396PJ45		1	auto	2		ALIMENTATION DE SEC OURS					
AAA396PJ46		see note	auto	see note		ALIMENTATION DE SECOURS					
AAA396PJ47		1	auto	2		ELEVATOR EMERGENCY POWER					
AAA396PJ48		see note	auto	see note		ELEVATOR EMERGENCY POWER					
AAA396PJ49		1	auto	2	1	ELEVATOR EMERGENCY POWER					
AAA396PJ50		see note	auto	see note		ELEVATOR EMERGENCY POWER					
AAA396PJ55	1		auto		2						
AAA396PJ56	see note		auto		see note						
AAA396PJ57		auto	manual								
AAA396PJ58		0	I	II							
AAA396PJ59			group	ind							
AAA396PJ61			off	on							
AAA396PJ63		clear	0	secure							
AAA396PJ64		dégagement	0	protection							
AAA396PJ65			off		on						
AAA396PJ66			off		on	MEDICAL EMERGENCY					
AAA396PJ69			off	on		PRIORITY SERV					

NOTE: Specified per contract.

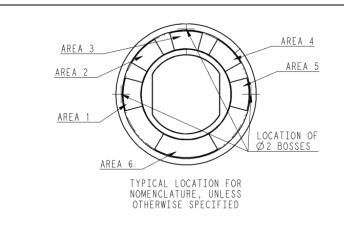
Housing Marking Table



PART No		gs sings)				
	Area 1	Area 2	Area 3	Area 4	Area 5	Area 6
AAA396PJ70			off	on		SERV PRIORITAIRE
AAA396PJ71			off		on	GROUP SECURITY
AAA396PJ72			arrêt		marche	SÉCURITÉ DE GROUPE
AAA396PJ73		cls	drs	open		CAR TO LOBBY
AAA396PJ74		fermer	portes	ounrir		CABINE AU HALL
AAA396PJ75				up		
AAA396PJ76				montée		
AAA396PJ77				down		
AAA396PJ78				descente		
AAA396PJ79			off	on		FLOOR BUTTON CUTOUT
AAA396PJ80			arrêt	marche		DÉSACTIVER BUTTON
AAA396PJ81			off		on	POWER
AAA396PJ84			arrêt	marche		ALIMENATION
AAA396PJ86			FIREMENS			PHONE JACK
AAA396PJ87			COMMUNICATION			POMPIERS
AAA396PJ88			COMMUNICATION POMPIERS			FIREMENS PHONE JACK
AAA396PJ90		reset	off	on		FIRE RECALL
AAA396PJ91			off	on		FIRE RECALL
AAA396PJ94		Ш	0	I		
AAA396PJ95		reset	off		on	FIRE RECALL
AAA396PJ96			off		on	FIRE RECALL
AAA396PJ97	off		hold	on		
AAA396PJ98	reset		off		on	FIRE RECALL
AAA396PJ99	off		hold		on	
AAA396PJ100	reset		off		on	FIRE RECALL

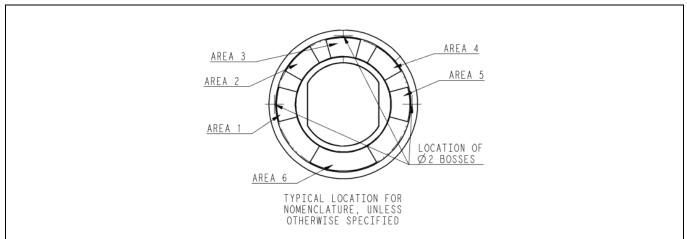
Housing Marking Table

31-AAA396PJ



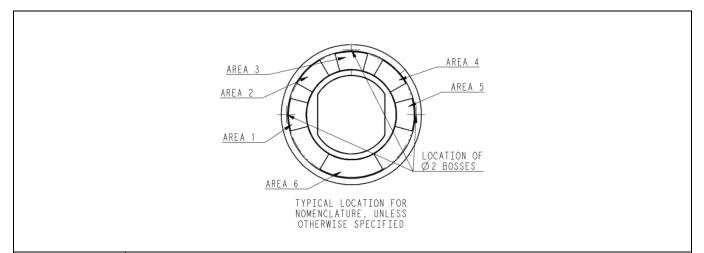
PART No	DESCRIPTION: Housing Markings (✓® pp. 4–11 for Keyswitch Housings)									
	Area 1	Area 2	Area 3	Area 4	Area 5	Area 6				
AAA396PJ101			off		on	FIRE RECALL				
AAA396PJ102	off		hold		on					
AAA396PJ103			off	enable		ACCESS				
AAA396PJ104			arrêt	marche		ACCÈS				
AAA396PJ105			group	ind		INDEPENDENT SERVICE				
AAA396PJ106			arrêt	marche		SERVICE INDEPENDENT				
AAA396PJ107		clear	0	secure		SECURE ACCESS				
AAA396PJ108		dègagement	0	protection		ACCÈS SECURISE				
AAA396PJ109			off	on		PRIORITY SERVICE				
AAA396PJ110			arrêt	marche		SERVICE PRIORITAIRE				
AAA396PJ111			0	I		LIGHT				
AAA396PJ112			0	I		ÉCLAIRAGE				
AAA396PJ113			0	I		FAN				
AAA396PJ114			0	I		VENTILATEUR				
AAA396PJ115		0	I	II		FAN				
AAA396PJ116		II	0	I		FAN				
AAA396PJ117		0	I	II		VENTILATEUR				
AAA396PJ118		II	0	I		VENTILATEUR				
AAA396PJ119			off	on		FLOOR LOCKOUT NO X				
A A A O O O D 14 O O			^ .			ANNULATION				
AAA396PJ120			arrêt	marche		D' ENVOI NO X				
AAA396PJ121			off		on	MEDICAL EMERGENCY				
AAA396PJ122		off	hold	on		FIRE OPERATION				
AAA396PJ123		arrêt	attente	marche		INCENDIE				
AAA396PJ124		off	hold	on		FIRE SERVICE				
AAA396PJ125	off		hold		on	FIRE SERVICE				

Housing Marking Table



PART No	DESCRIPTION: Housing Markings (To pp. 4–11 for Keyswitch Housings)								
	Area 1	Area 2	Area 3	Area 4	Area 5	Area 6			
AAA396PJ126	off		hold		on	FIRE OPERATION			
AAA396PJ127	off		hold	on		FIRE OPERATION			
AAA396PJ128	off		hold		on	FIRE OPERATION			
AAA396PJ129		off	hold	on		FIRE OPERATION			
AAA396PJ131			arrêt	marche		SERVICE PRIORITAIRE			
AAA396PJ132		reset	off	on		FIRE RECALL			
AAA396PJ133			off	on		FIRE RECALL			
AAA396PJ134		off	hold	on		FIRE OPERATION			
AAA396PJ135	off		hold	on		FIRE OPERATION			
AAA396PJ136			off		on				
AAA396PJ137		arrêt	attente	marche		INCENDIE			
AAA396PJ138		rêarmement	arrêt	marche		RAPPEL DE SECOURS			
AAA396PJ139			arrêt	marche		RAPPEL DE SECOURS			
AAA396PJ140		1	auto	2		ALIMENTATION DE SECOUR			
AAA396PJ141		(as specified)	auto	(as specified)		ELEVATOR EMERGENCY POWER			
AAA396PJ142		(as specified)	auto	(as specified)		ALIMENTATION DE SECOUR			
AAA396PJ143			Off	Enable		INSPECTION			
AAA396PJ144			Auto	1	2				
AAA396PJ145	Auto	1	2	3					
AAA396PJ146	Auto	1	2	3	4				
AAA396PJ147	Auto	1	2	3	4	5			
AAA396PJ148	Auto	1	2	3	4	5, 6 See NOTE			
AAA396PJ149	Auto	1	2	3	4	5, 6, and 7 See NOTE			
AAA396PJ150		Dn	Off	Up		Access			

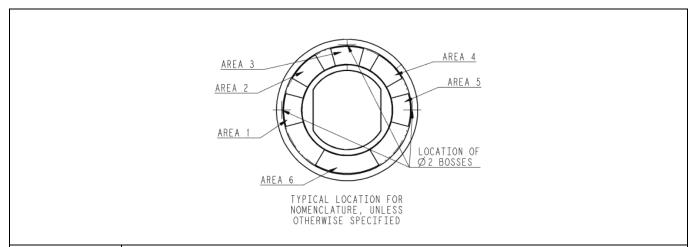
NOTE: For area 2 and area 4 are contract specific. Multiple digit characters within area 6 are located equally spaced clockwise from digit character in area 5.



DART N.		ngs Isings)				
PART No	Area 1	Area 2	Area 3	Area 4	Area 5	Area 6
AAA396PJ151	Light		Off	Fan / Lig	ght	
AAA396PJ152		descente	arrêt	Montée		Accès
AAA396PJ154		Replace	d by AAA3	96PJ193		Elevator Emergency Power
AAA396PJ155		Replace	d by AAA3	96PJ194		Elevator Emergency Power
AAA396PJ156				Reset		HAD RESET
AAA396PJ157				Call		
AAA396PJ158			off	on		COP LOCKOUT
AAA396PJ159			auto	As Spec.		
AAA396PJ160			auto	As Spec.		
AAA396PJ161			auto	1	2	
AAA396PJ162			auto	1	2	3
AAA396PJ163			auto	1	2	See NOTE
AAA396PJ164			auto	1	2	See NOTE
AAA396PJ165	6		auto	1	2	See NOTE
AAA396PJ166	6	7	auto	1	2	See NOTE
AAA396PJ167			off	on		Emergency Light Test
AAA396PJ168			arrêt	marche		Essai Lumière D'Urgence
AAA396PJ169			off	reset		ALARM RESET
AAA396PJ170		Ш	0	I		VENT
AAA396PJ171			OFF	ON		LUZ
AAA396PJ172		OFF	HOLD	ON		SERV BOMBEROS
AAA396PJ173		BYPASS	OFF	ON		SERV BOMBEROS
AAA396PJ174			GRUPO	INDEP		SERV INDEP
AAA396PJ175			OFF	ON		ASCENSORISTA
AAA396PJ176			OFF	ON		CARD READER
AAA396PJ177		LIGHT	OFF	FAN / LIGHT		

NOTE: For area 2 and area 4 are contract specific. Multiple digit characters within area 6 are located equally spaced clockwise from digit character in area 5.

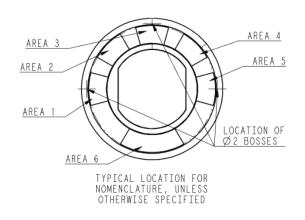
Housing Marking Table



PART No	DESCRIPTION: Housing Markings (🍑 pp. 4–11 for Keyswitch Housings)								
	Area 1	Area 2	Area 3	Area 4	Area 5	Area 6			
AAA396PJ178			OFF	ON		PARK AND	SHUTDOWN		
AAA396PJ179			OFF	ON		VOICE	/ TONE		
AAA396PJ180			OFF	ON		SWING	G CAR		
AAA396PJ181			OFF	ON		HOISTW	AY VENT		
AAA396PJ182			OFF	ON		CODE	BLUE		
AAA396PJ183			OFF	ON		SABI	BATH		
AAA396PJ184			OFF	1	2	3	FAN		
AAA396PJ185			0	I	II	III	VENTILATEUR		
AAA396PJ186			arrêt	marche		Lecture de carte'			
AAA396PJ187			OFF	ON		ATTEND SERV			
AAA396PJ188		UP	OFF	DOWN		ACCESS			
AAA396PJ189		montée	arrêt	descente		ACCÈS			
AAA396PJ190						TERMINAL BY-PASS			
AAA396PJ193						ELEVATOR EMERGENCY			
AAA396PJ194						POV	VER		
AAA396PJ199		RESET	OFF	ON		CAR FIRE	RECALL		
AAA396PJ200		réarmement	arrêt	marche		RAPPEL DE	SECOURS		
AAA396PJ201			norm	fire serv		CAR FIRE	RECALL		
AAA396PJ202		reset	off	on		CAR FIRE	RECALL		
AAA396PJ203		reset	off	on		CAR FIRE	RECALL		
AAA396PJ204		reset	off		on	CAR FIRE	RECALL		
AAA396PJ205	reset		off		on	CAR FIRE	RECALL		
AAA396PJ207		réarmement	arrêt	marche		RAPPEL DE SECOURS			
AAA396PJ208*		reset	off	on		CAR XX FI	RE RECALL		
AAA396PJ209*		reset	off	on		CAR XX FI	RE RECALL		
AAA396PJ210*			norm	fire serv		CAR XX FI	RE RECALL		
AAA396PJ213*		reset	off		on	CAR XX FI	RE RECALL		

 $^{^{\}ast}\,$ For p/ns AAA396PJ208–210 and 213 area 6 is contract specific.

Housing Marking Table



PART No	DESCRIPTION: Housing Markings (Pp. 4–11 for Keyswitch Housings)								
	Area 1	Area 2	Area 3	Area 4	Area 5	Area 6			
AAA396PJ214*	reset		off		on	CAR XX FIRE RECALL			
AAA396PJ216		bypass	off	on		GROUP FIRE RECALL			
AAA396PJ217		reset	off	on		GROUP FIRE RECALL			
AAA396PJ218		reset	off	on		GROUP FIRE RECALL			
AAA396PJ219			off	on		GROUP FIRE RECALL			
AAA396PJ220		reset	off	on		GROUP FIRE RECALL			
AAA396PJ221	reset		off	-	on	GROUP FIRE RECALL			
AAA396PJ222		reset	off	-	on	GROUP FIRE RECALL			
AAA396PJ223			off	on		GROUP FIRE RECALL			
AAA396PJ225			off	on		GROUP FIRE RECALL			
AAA396PJ226			off	on		GROUP FIRE RECALL			
AAA396PJ227			off	-		GROUP FIRE RECALL			
AAA396PJ228*		reset	off	on		CAR XX FIRE RECALL			
AAA396PJ229			off	-	on	GROUP FIRE RECALL			
AAA396PJ230*		norm		fire serv		BANK FIRE RECALL			
AAA396PJ231		reset	off	on		CAR XX FIRE RECALL			
AAA396PJ233						SILENCE ALARM			
AAA396PJ234						ARRETER ALARME			

^{*} For p/ns AAA396PJ214, 228, and 231 area 6 is contract specific.

This document does not contain any technical data subject to EAR or ITAR Unpublished Work—Otis Elevator Co., 2023