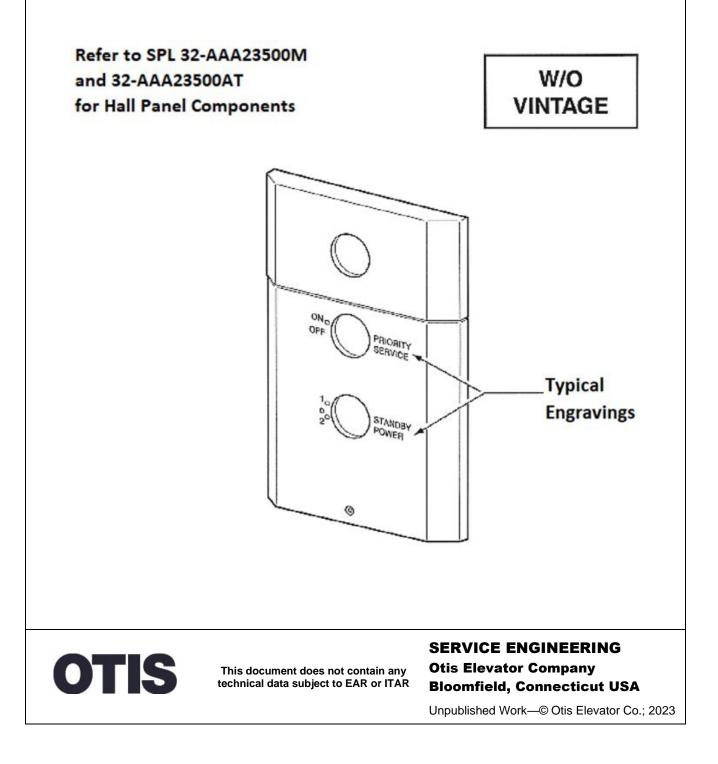
Luxury Fixture Hall Panel Engraving

Spare Parts Leaflet

32-AAA26ZA

February 8, 2023 / Page 1 of 7



32-AAA26ZA

History

Leaflet Description

This leaflet provides information for typical engraving details on AAA23500M & AAA23500AT Luxury Hall Fixtures.

Leaflet Revisions

Date Revised	Subject Matter Expert	Reason for Revision	
June, 1995		New SPL	
February 8, 2023	Vadzim Fedarenka	Updated document template Added arrangements 46–65	
		Updated reference text on cover page	

Related Drawings

Drawing No.	Title	Drawing No.	Title
AAA26ZA	Typical Engraving Detail		

Related Documents

Document ID	Title	
32-AAA23500M	Hall Panel Assembly	
32-AAA23500AT	Hall Panel Assembly	

Subject Matter Expert

Name	Department	
Vadzim Fedarenka	OSC Service Engineering	

About Spare Parts Leaflets...

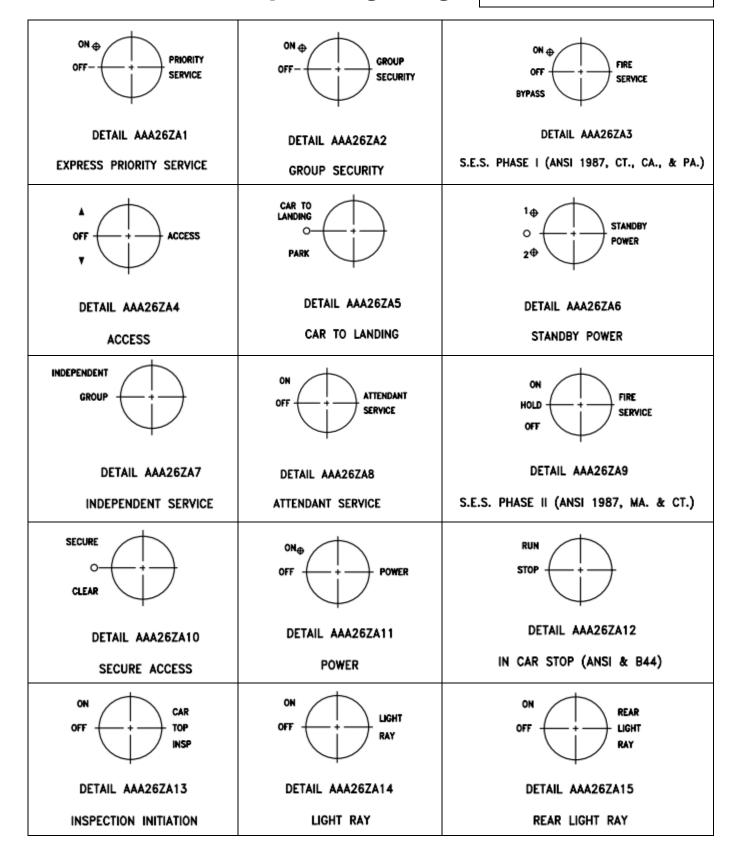
This document lists the lowest replaceable units (LRUs) for the standard version of the product. The LRUs are chosen by a team of Otis associates representing engineering and manufacturing.

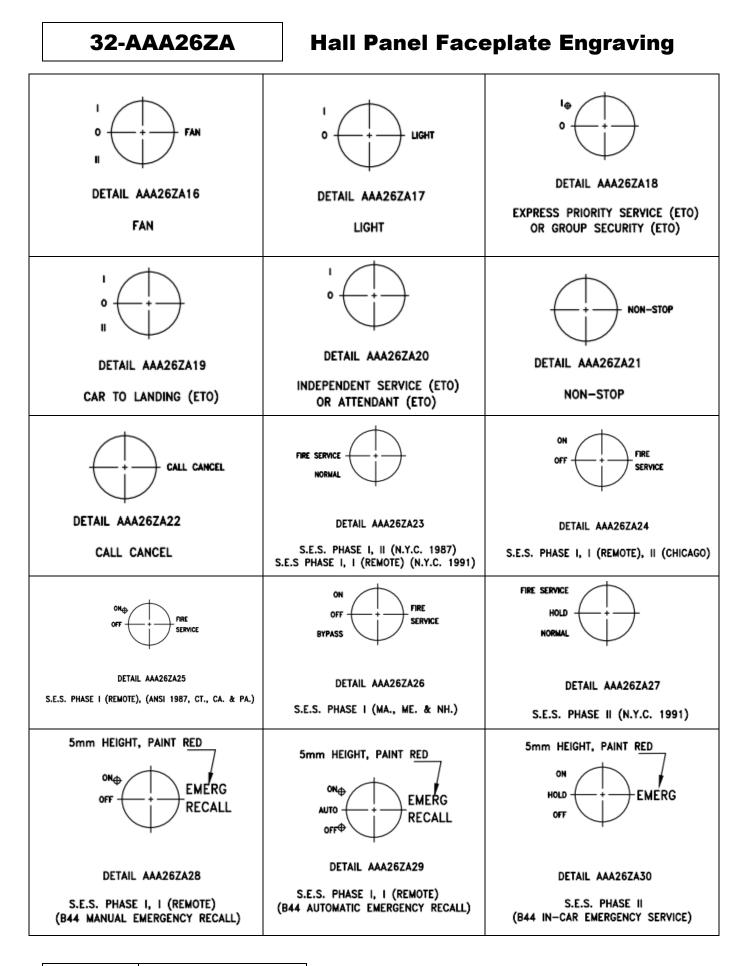
While goal of this document is to make parts identification as easy as possible, the document cannot be all-inclusive. Elevator and escalator contracts classified as "special" or "custom" are not addressed here. For such contracts, please refer to specified information, the contract folder, TIPs, Field Education Articles, Construction Letters, etc. for further information.

If you have any suggestions about this document, please contact the subject matter expert listed on this page.

Hall Panel Faceplate Engraving

32-AAA26ZA

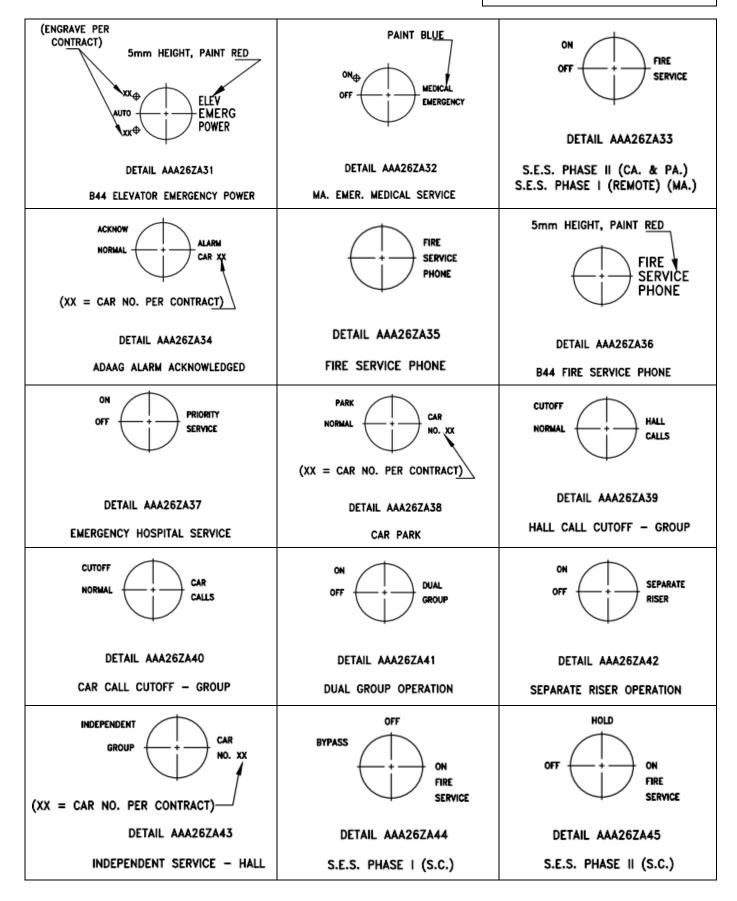




Page 4 February 8, 2023

Hall Panel Faceplate Engraving

32-AAA26ZA



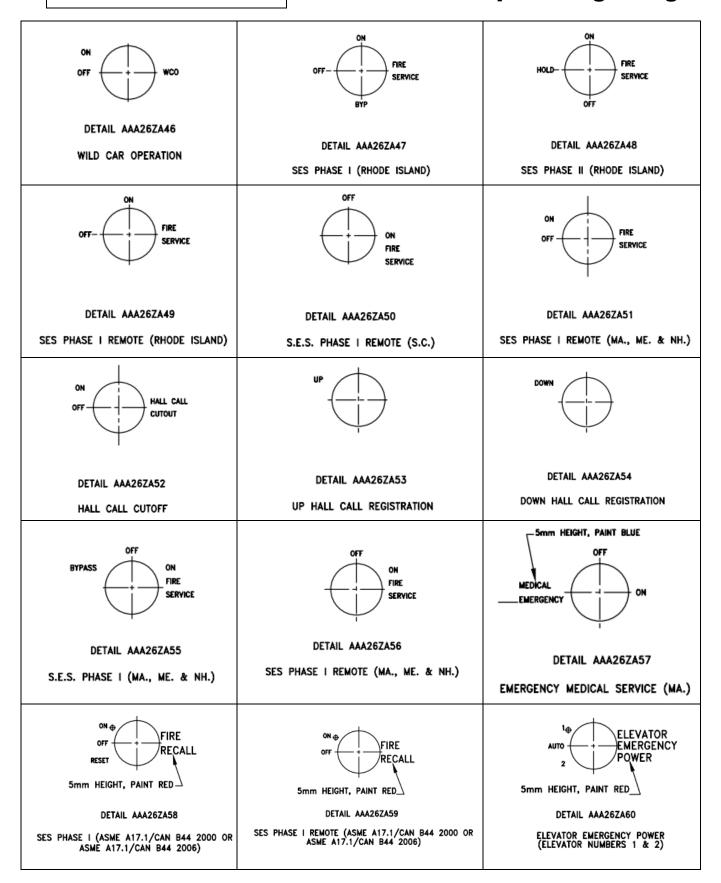
This document does not contain any technical data subject to EAR or ITAR Unpublished Work—Otis Elevator Co., 2023

February 8, 2023 Page 5

32-AAA26ZA

Page 6

Hall Panel Faceplate Engraving



February 8, 2023 This document does not contain any technical data subject to EAR or ITAR Unpublished Work—Otis Elevator Co., 2023

Hall Panel Faceplate Engraving

OFF OFF XX # ELEVATOR EMERGENCY RESET ENGRAVE AS SPECIFIED AUTO ON ON POWER YY FIRE FIRE RECALL RECALL 5mm HEIGHT, PAINT RED 5mm HEIGHT, PAINT RED 5mm HEIGHT, PAINT RED DETAIL AAA26ZA61 DETAIL AAA26ZA62 DETAIL AAA26ZA63 ELEVATOR EMERGENCY POWER (ELEVATOR NUMBERS AS SPECIFIED) SES PHASE | REMOTE S.C. & R.I. (A17.1 2000) SES PHASE | S.C. (A17.1 2000) OFF OF ⊕ on RESET FIRE RESET ON RECALL FIRE RECALL 5mm HEIGHT, PAINT RED 5mm HEIGHT, PAINT RED DETAIL AAA26ZA65 DETAIL AAA26ZA64 SES PHASE | MA (A17.1 2000) SES PHASE I R.I. (A17.1 2000)

32-AAA26ZA

NOTE: Engraving paint is black except as noted.